

Your success. Our priority.

Spotlight on... Chief Investment Officer's outlook

For professional investors only

21 September 2021







William Davies Chief Investment Officer, EMEA and Global Head of Equities



Overview

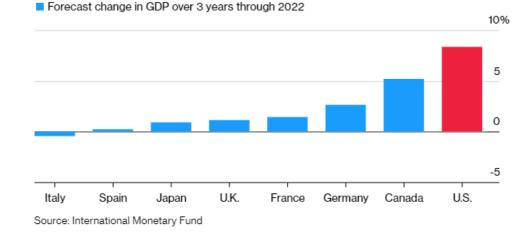
- Current environment: economic activity
- What's happening in the markets?
 - Economic growth
 - Capex and investment of companies
 - Inflation
 - China's regulatory clampdown
 - Investing against this backdrop: Cyclicality
- Responsible Investment and the impact of policy changes

Economic activity and growth

- The European Central Bank scaling back of Fiscal stimulus
 - Pace of economic recovery determined by COVID cases and vaccination programmes
- Economic growth is estimated to reach 5% in 2021
- Corporate earnings have proven very resilient and the big rebound has helped to sustain valuations
- Evolving strains of COVID-19 provide some uncertainty
- Recovery rates continue to differ although strong economic growth remains in global forecasts

There are some concerns that the flattening of the yield curve is an end of cycle move, with defensives and long duration growth stocks doing much better, suggesting that the Federal Reserve has already made a policy mistake in indicating tightening too early.

The U.S. recovery has been faster than other developed economies

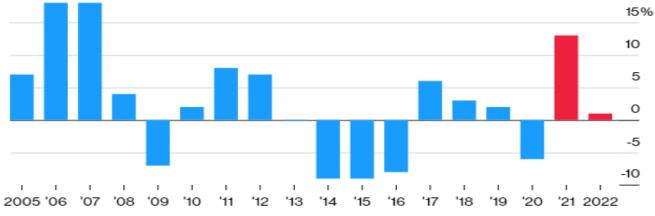




How are companies responding?

- Some forecasts suggest that global investment will reach 115% and 121% of pre-recession levels by the end of 2021 and end of 2022, a much faster recovery than previous downturns.
- Mergers and Acquisitions: Investors confidence is buoyed by companies continuing to buy others.
- Globally, corporate capital expenditure (capex) is expected to jump 13% this year, with growth in all regions and broad sectors – especially in semiconductors, retail, software and transportation.
- In the US, business spending on equipment, structures and software has averaged an annualized 13.4% in the year through the second quarter the strongest pace since 1984.





Non-financial Capex change (YoY, real, USD) Forecasts

Source: S&P Global Market Intelligence, S&P Global Ratings Note: Universe is Global Capex 2000

Source: Columbia Threadneedle Investments and Bloomberg, as at September 2021.

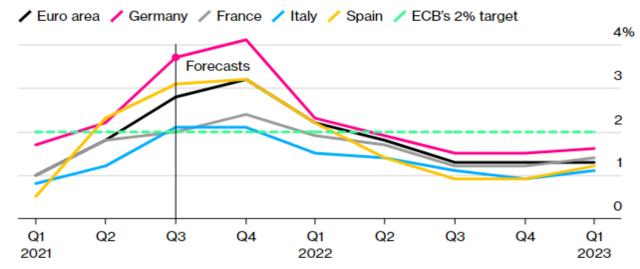


Inflation: transitory... but persistent

- The latest COVID wave in Asia and ensuing lockdowns has further exasperated supply chain disruptions leading to input cost and price hikes.
 - Extreme anomalies seen in global markets, in the US used car prices for several models are now higher than their new car equivalents.



Economists predict Euro area inflation will peak in Q4



Inflation has remained higher for longer than anticipated and the general view that it will be transitory has been tested, yet we see continued economic growth and steady bond markets as the yield curve continues to flatten and credit spreads are stable.

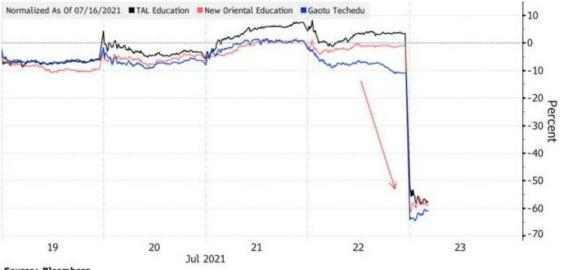
Source: Columbia Threadneedle Investments and Bloomberg, as at September 2021.



China's regulatory clampdown How is it impacting global investors?

- China's government's focus is on long-term financial stability, improved corporate governance, welfare, reduced inequality, increased domestic demand and national security.
- Over the past year Chinese authorities have launched regulatory programmes including a sweeping overhaul of their US\$100 billion education tech sector, banning companies that teach the school curriculum from making profits, raising capital or going public.

Chinese education stocks plunge amid possibility of being forced to become non-profit





Source: Bloomberg

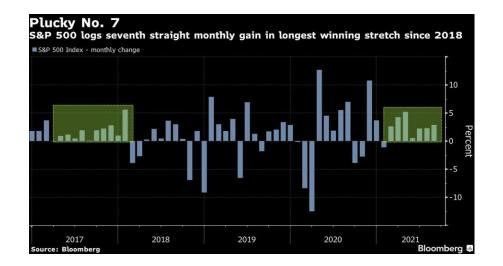
Source: Bloomberg, as at August 2021.

The mention of stocks and bonds is not a recommendation to deal. . All intellectual property rights in the brands and logos set out in this slide are reserved by respective owners.



Investing against this backdrop How are we allocating assets?

- US equities enjoyed a streak of monthly gains to the end of August which is the longest run since January 2018.
 - We continue to see a very strong recovery, especially in cyclical sectors which suffered the most through 2020.
 - The strength of the rebound in economic activity has played an important role in the high earnings growth rate.
- Fears of slowing growth and potentially higher inflation and interest rates have seen European equities markets slow. Against this backdrop, more growth-oriented counters have been favoured.



Long term, we believe economic growth will subside and we continue to **favour quality** and **sustainable growth** companies.

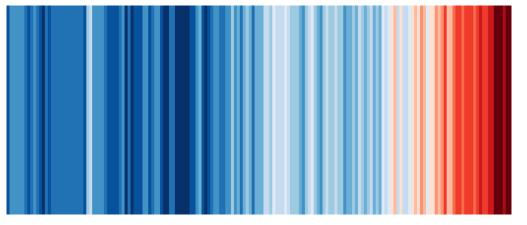


Responsible Investment

- Sustainability is increasingly a key driver of customer demand for products and solutions as the race against climate change continues and "green" transition plans are successfully implemented in Autos and utilities sectors. Now oil and gas companies are expected to do the same, with investor and government pressure on these companies starting to build both in Europe and in the US.
- At Columbia Threadneedle we recognise the importance of supporting the green agenda and ensure our investments contribute to combating climate change through alignment with the SFDR regulation and broader climate policies.

Global average temperatures, 1850-2020

Each stripe is one year, blue stripes are cooler years, red stripes are warmer years.



Source: Columbia Threadneedle Investments, as at September 2021 and https://showyourstripes.info/



Recap

- Economic recovery around the world continues at varying rates.
- Fiscal stimulus: very strong earnings growth as a result of generous stimulus packages.
- Inflation: impact from anticipated withdrawal of monetary stimulus and the yield curve steepening then flattening.
- Looking forward: a reasonable growth environment with policy changes to accommodate a green agenda.

How did ... When are ... Where is ... Who is ... Can I ... Will there ... Should we ... How can ... Tell us ...



Important information

For use by professional clients and/or equivalent investor types in your jurisdiction (not to be used with or passed on to retail clients)

This is an advertising document.

Past performance is not a guide to future performance. The value of investments and any income is not guaranteed and can go down as well as up and may be affected by exchange rate fluctuations. This means that an investor may not get back the amount invested. Your capital is at risk.

Where references are made to portfolio guidelines and features, these are at the discretion of the portfolio manager and may be subject to change over time and prevailing market conditions. Actual investment parameters will be agreed and set out in the prospectus or formal investment management agreement. Please note that the performance targets may not be attained.

The analysis included in this document has been produced by Columbia Threadneedle Investments for its own investment management activities, may have been acted upon prior to publication and is made available here incidentally. Any opinions expressed are made as at the date of publication but are subject to change without notice and should not be seen as investment advice. Information obtained from external sources is believed to be reliable but its accuracy or completeness cannot be guaranteed.

Any opinions expressed are made as at the date of publication but are subject to change without notice. This presentation includes forward looking statements, including projections of future economic and financial conditions. None of Columbia Threadneedle Investments, its directors, officers or employees make any representation, warranty, guaranty, or other assurance that any of these forward looking statements will prove to be accurate.

The mention of any specific shares or bonds should not be taken as a recommendation to deal.

This presentation and its contents are confidential and proprietary. The information provided in this presentation is for the sole use of those attending the presentation. It may not be reproduced in any form or passed on to any third party without the express written permission of Columbia Threadneedle Investments. This presentation is the property of Columbia Threadneedle Investments and must be returned upon request. This presentation is not investment, legal, tax, or accounting advice. Investors should consult with their own professional advisors for advice on any investment, legal, tax, or accounting issues relating an investment with Columbia Threadneedle Investments.

In the UK issued by Threadneedle Asset Management Limited, registered in England and Wales, No. 573204. Registered Office: Cannon Place, 78 Cannon Street, London EC4N 6AG. Authorised and regulated in the UK by the Financial Conduct Authority.

In the EEA: Issued by Threadneedle Management Luxembourg S.A. Registered with the Registre de Commerce et des Sociétés (Luxembourg), Registered No. B 110242 44, rue de la Vallée, L-2661 Luxembourg, Grand Duchy of Luxembourg.

In the Middle East: this document is distributed by Columbia Threadneedle Investments (ME) Limited, which is regulated by the Dubai Financial Services Authority (DFSA). For Distributors: This document is intended to provide distributors' with information about Group products and services and is not for further distribution. For Institutional Clients: The information in this document is not intended as financial advice and is only intended for persons with appropriate investment knowledge and who meet the regulatory criteria to be classified as a Professional Client or Market Counterparty and no other Person should act upon it.

In Switzerland: Threadneedle Asset Management Limited. Registered in England and Wales, Registered No. 573204, Cannon Place, 78 Cannon Street, London EC4N 6AG, United Kingdom. Authorised and regulated in the UK by the Financial Conduct Authority. Issued by Threadneedle Portfolio Services AG, Registered address: Claridenstrasse 41, 8002 Zurich, Switzerland.

Columbia Threadneedle Investments is the global brand name of the Columbia and Threadneedle group of companies.